BOWMAN[®] Dispensers Organize · Contain · Comply

BD111–0023 BOWMAN[®] *Signature Series* Cover Your Cough Compliance Kit



Product Description:

- · Kit Includes:
 - RS001-0223 Respiratory Hygiene Station
 - Holds two boxes of face masks, one two boxes of facial tissues or one box of gloves, and one hand sanitizer bottle or hand sanitizing wipe canister
 - BOWMAN[®] Signature Series Maple Fauxwood ABS Plastic
 - KS010-0434 Floor Stand
 White Powder-Coated Steel
 - MP-070 Sign Holder Vertical
 - Holds 8.5" x 11" signage
 - Clear PETG Plastic
- · Assembly hardware included

Primary Area for Product Usage:

- All ports of entry
- · Anywhere respiratory hygiene products are needed

Dispenses:

- Left: Bottles no larger than 4.06"W x 4.06"D or 4.00" diameter (10.5 cm x 10.5 cm)
- Middle: Box(es) no larger than 7.75"W x 9.00"H x 4.75"D (19.7 cm x 22.9 cm x 12.1 cm)
- Right: Box(es) no larger than 5.50"W x 9.00"H x 4.75"D (14.0 cm x 22.9 cm x 12.1 cm)

Product Specifications (overall assembled dimensions):

- 17.90"W x 58.36"H x 17.00"D (45.7 cm x 148.2 cm x 45.7 cm)
- 17.6 lbs (8.0 kg) approximated

Package Specifications:

- Package Quantity: 1 per case
- 36"L x 20"W x 6"H (91.4 cm x 50.8 cm x 15.2 cm)
- 24.0 lbs (10.9 kg) approximated



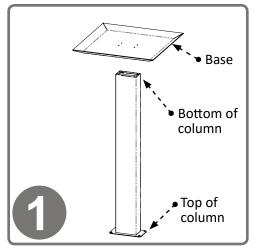
Sanitizer, face masks, and tissues not included



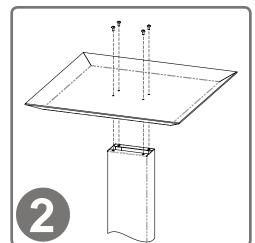
Assembly Instructions

Installation

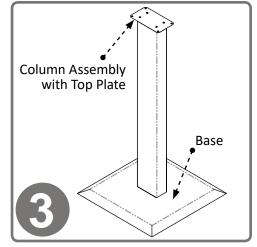
Always mount dispensers securely prior to loading with product.



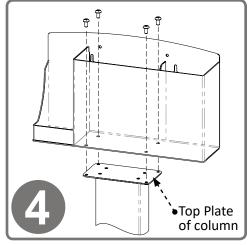
To secure base to column, turn column upside down (with top plate down) and place base inverted, as shown, on column.



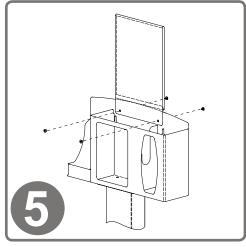
Use Phillips screwdriver to secure base to column with (4x) screws (10-32 x 5/16").



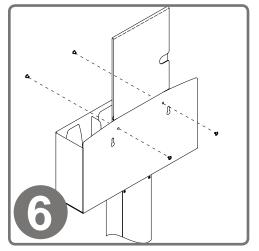
Turn stand right side up, so the base is on the floor.



Attach the RS001-0223 Respiratory Hygiene Station to the column using (4x) screws included with stand. Tighten.



To mount the MP-070 Sign Holder, align the holes of the holder with the holes of the dispenser. With a flathead screwdriver, attach using (2x) barrel screws included with sign holder.



Thumb access to signage goes toward back of dispenser.

BOWMAN Dispensers

Parts included:

- Base
- Column
- Hygiene Station
- Sign Holder

Tools Required:

Phillips Screwdriver

- Hardware
 - (8x) 10-32 x 5/16" Phillips head screws
 - (2x) barrel screws
- Flathead Screwdriver

BD111-0023 - Installation

Information subject to change without notice. Dimensions are approximate. (Not to scale)

©2019 BOWMAN® Manufacturing Company, Inc. All Rights Reserved. Product specifications subject to change without notification. Consumables not included. BD1110023TDSc



organize · Contain · Comply

BD111–0023 BOWMAN[®] *Signature Series* – Cover Your Cough Compliance Kit

Characteristics & Care

RS001-0223	KS010-0434	MP-070
Fauxwood ABS Plastic	Powder-Coated Steel	PETG Plastic
<text><text><text><text></text></text></text></text>	<text><text><text><text></text></text></text></text>	 Designed for Long-Term, Heavy-Duty Applications Copolyester resin is designed for heavy-duty applications, and is used by BOWMAN® Dispensers. We never use acrylic in our products. Copolyester (PETG) is typically 15-20 times tougher than general purpose acrylic. PETG is made to withstand handling and reduce losses due to breakage. PETG resists a variety of chemicals and commonly used cleaning agents. It is tough and durable (not brittle), providing years of trouble- free functionality and long life. Clear optical characteristics mean the viewer can see the content, read text, and see true colors through the material. It complies with FDA regulations for food contact.
Care and Cleaning		
BOWMAN® <i>Signature Series</i> products can be cleaned with standard hospital cleaning products. Petroleum-based oils, solvents, and paints should not be used. Standard hospital cleaning supplies can be used.	For best results, clean by washing the surface with a diluted solution of a mild, non-abrasive detergent in cold or warm water and a non- abrasive cloth. Standard hospital cleaning supplies can be used. Dry with a soft cloth. Do not use any solvent-based materials, abrasives (e.g. Scotch-brite, steel wool), or apply excessive force during cleaning.	Most cleaning chemicals do not weaken the surface or cause damage to the material. Suggested cleaning method is to use a soft cloth, warm water, and mild soap.